> Power Team



S PX Hydraulic Technologies 5885 11th Street Rockford, IL 61109-3699 USA powerteam.com Tech Services: +1 800 477 8326 Fax: +1 800 765 8326 Order Entry: +1 800 541 1418 Fax: +1 800 288 7031

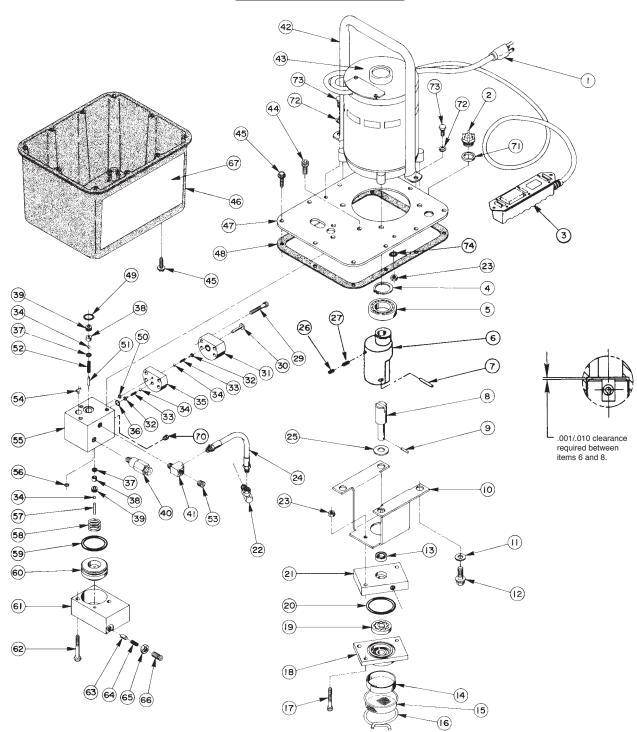
Parts List for:

99150-B HE172 HE174 P116-10 PA172 PA174 PE17-PARK PE17-SOLO
*PE172
PE172-ABC
PE172-ET-230
PE172-FS
*PE172A
PE172A-BOC
PE172A-EZE
PE172A-FINN
PE172A-GRC
PE172A-ITR
PE172A-ITR
PE172AF-CLEV
PE172AH-CLEV

*PE172AM PE172AM-50-220 PE172F-CLEV PE172H-CLEV *PE172M-50-220 PE172SF-CLEV PE172-220-PFAFF PE173-PC *PE174 *PE174M PE174M-ETT PE174M-50-220 PE174-220-PFAFF

* Model B Units.

HYDRAULIC PUMP



Item	Part	No.	
No.	No.	Req'd	Description
1	24733	1	Cord Set (Elect. Version)
2	20937	1	Filler/Vent Plug
3	†27142 25017	1 1	Filler/Vent Plug Remote Hand Switch Ass'y (Elect. Version; See Form No. 101644)
3	10461	1	Remote Foot Switch Ass'y (For P116-10, PE172AF-CLEV, PE172-FS
	10.01	•	PE172F-CLEV, & PE172H-CLEV)
4	209798	1	Retaining Ring (1-3/16 Shaft)
5	209805	1	Ball Bearing
6	45596	1	Eccentric
7 8	10973 304835	1 1	Slotted Spring Pin Drive Shaft
9	209794	1	Gerotor Drive Pin
10	52174	1	Pump Mounting Bracket
11	10258	4	Washer (3/8 bolt)
12	213663	4	Cap Screw (3/8-16 UNC X 1" Lg.; Torque to 230/250 in. lbs.)
13	*304830	1	Seal
14	†250156 21846	1 1	Seal Filter Support
15	21608	1	Filter
16	11461	1	Clamp Ring
17	10854	2	Cap Screw (1/4-20 UNC X 1-3/4 Lg.; Torque to 60/80 in. lbs.)
18	61169	1	Lower Gerotor Housing
19	304826	1	Gerotor Set
20	*10922 †250158	1 1	O-ring (2-1/8 X 1-15/16 X 3/32) O-ring (2-1/8 X 1-15/16 X 3/32)
21	61170	1	Upper Gerotor Housing
22	14440	i	Swivel Elbow Fitting
23	10199	4	Nut (Air & Electric Versions)
24	304819	1	Hose Ass'y
25	12595	1	Brass Washer (1/2 Bolt)
26 27	10519 10136	1	Set Screw (Torque to 60/80 in. lbs.)
27 29	10136	1 4	Set Screw (Air Version) Cap Screw (1/4-20 UNC X 1-1/2 Lg.; Torque to 110/130 in. lbs.)
30	304820	1	High Pressure Piston
31	45560	1	Piston Block
32	24549	2	Valve Guide
33	*10445	2	Compression Spring (5/32 O.D. X 3/4 Lg.)
34 35	*12223 45559	4 1	Ball (3/16 Dia.) Check Block
36	*14763	1	O-ring (7/16 X 5/16 X 1/16)
00	†13472	i 1	O-ring (7/16 X 5/16 X 1/16)
37	*10442	2	Copper Washer (3/8 X 1/4 X 1/32 Thk.)
38	*209787	2	Replaceable Seat
39	209797	2	Hollow Lock Screw (7/16-20 UNF-3A; Torque to 110/130 in. lbs.)
40	21278 21278-88	1 1	Relief Valve Ass'y Relief Valve Ass'y (For PE172A-ITR & PE172A-FINN; Set at 8,900/9,500)
41	19463	1	Tee Fitting
42	47492	i	Handle (Air & Electric Versions)
43	58196WH2	1	Electric Motor
	58196BK2	1	Electric Motor (For PE172AF-CLEV, PE172AH-CLEV, PE172F-CLEV, &
	E0106BL 00	4	PE172H-CLEV)
	58196BL20 13643	1 1	Electric Motor (For P116-10) Air Motor (For models PA172, & PA174 manufactured after July 1991)
44	10030	i	Cap Screw (5/16-18 UNC X 3/4 Lg.; Torque to 220/240 in. lbs.)
45	209799	AR	Self-Tapping Screw (1/4-10 X 7/8 Lg.)
	10177	10	Screw (1/4-20 UNC X 3/4 Lg.; For pumps with metal reservoirs.)
46	61165	1	Reservoir
	61165BK2	1	Reservoir (For PE172AF-CLEV, PE172AH-CLEV, PE172SF-CLEV,
	64538OR9	1	PE172F-CLEV, & PE172H-CLEV) Reservoir (For PE172M, PE172AM, PE174AM, PE172AM-50-220, PE172A-50-220 &
	0.0000119		PE174M-50-220)
	40063OR9	1	Reservoir (For PE17-SOLO)

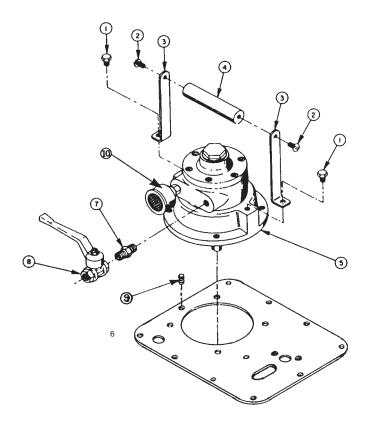
Item	Part	No.	
No.	No.	Req'd	Description
47	61166BK2	<u>.</u> 1	Cover Plate
77	61166RE2	i	Cover Plate (For P116-10)
	66218BK2	1	Cover Plate (For PE17-PARK, PE172-ABC, PE172A-BOC & PE17-SOLO)
48	*40164	1	Cover Gasket
49	*10273	1	O-ring (13/16 X 5/8 X 3/32)
	†250157	1	O-ring (13/16 X 5/8 X 3/32)
50	*10265	1	O-ring (5/16 X 3/16 X 1/16)
	†17714	1	O-ring (5/16 X 3/16 X 1/16)
51	12149	1	Dowel Pin (1/8 Dia. X 3/4 Lg.)
52	*16057	1	Compression Spring (3/16 O.D. X 1" Lg.)
53	10427	1	Pipe Plug (1/8 NPTF)
54	209795	1	Outlet Ball Stop
55	61167	1	Check Body
56	*10266	1	O-ring (3/8 X 1/4 X 1/16)
E7	†17715	1	O-ring (3/8 X 1/4 X 1/16)
57 58	211843 *16346	1 1	Dowel Pin (3/16 Dia. X 1" Lg.; Loctite Pin in Piston Hole with Radius End Out) Compression Spring (1" O.D. X 7/8 Lg.)
59	*10283	1	O-ring (2" X 1-5/8 X 3/16)
39	†250159	1	O-ring (2" X 1-5/8 X 3/16)
60	46063	i	Automatic Valve Piston
61	52167	1	Automatic Valve Block
62	13037	2	Cap Screw (1/4-20 UNC X 2" Lg.; Torque to 40/50 in. lbs.)
63	15156	1	Dowel Pin (1/4 Dia. X 1/2 Lg.; Tapered End Toward Spring)
64	11221	1	Compression Spring (1/4 O.D. X 1" Lg.)
65	10386	1	Locknut (3/8-24 UNF)
66	*29786	1	Adjusting Screw
67	309219	2	Trade Name Decal (For PE17 Series)
	305101	2	Trade Name Decal (For HE172)
	305257	2	Trade Name Decal (For HE174)
	211929	2	Trade Name Decal (For 99150-B)
	252187	2	Trade Name Decal (For PE172-220-PFAFF & PE174-220-PFAFF)
70	15130	1	Pipe Plug (1/8 NPTF)
71	200415	1	Rubber Seal
70	†17723 10245	1	Rubber Seal
72 73	10245	2	Lockwasher (1/4 Bolt; Air & Electric Versions)
73 74	10009 11351	2 2	Cap Screw (1/4-20 UNC X 3/4 Lg.; Torque to 60/80 in. lbs.; Air & Electric Versions) Washer (Electric Versions)
7 -	11001	2	vvasiici (Liectiic veisiolis)
			PARTS INCLUDED BUT NOT SHOWN
	*200188	1	Warning Decal (Elect. versions)
	203972	1	Decal (CSA Approval; For PE172A-ITR & PE172A-FINN)
	†250328	1	Decal (EPR Seals)
	†11278	1	Tube Elbow
	†15061	1	Male Connector
	†251229	1	Oil Line
	10673	1	Fitting (For PE172AF-CLEV & PE172AH-CLEV)
	251617	1	Coupler (For PE172AF-CLEV, PE172AH-CLEV, PE172F-CLEV,
	10909	1	& PE172H-CLEV) Plug Fitting (3/8 NPTF; For PE172AF-CLEV, & PE172AH-CLEV)
	251874	1	Decal (ISO; For PE172A-DAYCO)
	9796	1	Coupler (For PE172A-EXE)
	351060	i	Gasket (Between motor and cover plate)
	253524	i	Serial No. Decal (PFAFF; For PE172-220-PFAFF)
	16339	1	Foot Switch Guard (For P116-10)
	42576WH2	1	Control Box Cover (For PE17-SOLO)
	16254	i	90° Elbow Fitting (For PE172F-CLEV & PE172H-CLEV)
			- · · · · · · · · · · · · · · · · · · ·

Part numbers marked with an asterisk (*) are contained in Repair Kit No. 300430. Part numbers marked with a dagger (†) are contained in EPR Seal Kit No. 300648.

AIR MOTOR VERSION

(For model no.'s PA172 & PA174 manufactured before July 1991)

Note: For air version pump models manufactured after July 1991, refer to the list on page 2



Item	Part	No.	_
No.	No.	Req'd	Description
1	11573	2	Cap Screw (5/16-18 UNC X 1/2 Lg.)
2	10174	2	Machine Screw (1/4-20 UNC X 1/2 Lg.)
3	28157	2	Bracket
4	28158	1	Handle
5	*33405	1	Air Motor
6	15668	1	Set Screw (1/4-20 UNC X 1/2 Lg.;
_			Turn in Until Flush with Cover Plate)
7	12328	1	Straight Fitting (For PA172 & PA174)
8	13645	1	Directional Valve (For PA172 & PA174)
10	252579	1	Muffler

*Note: For air motor repair kit, order no. 252170.

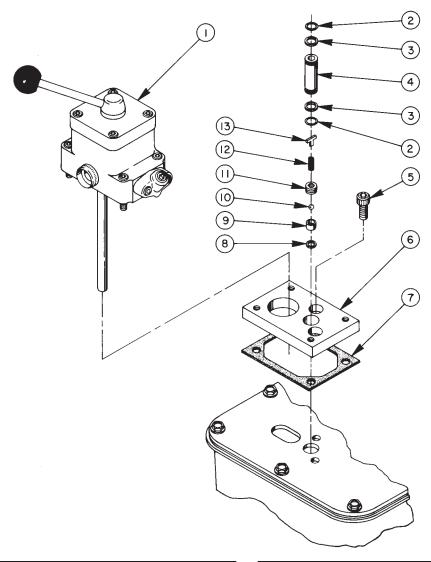
Refer to any operating instructions included with this product for detailed information about operation, testing, disassembly, reassembly, and preventive maintenance.

Items found in this parts list have been carefully tested and selected. Therefore: Use only genuine replacement parts!

Additional questions can be directed to our Technical Services Department.

OPTIONAL VALVE ASSEMBLIES

4-Way Tandem Center Directional Valve

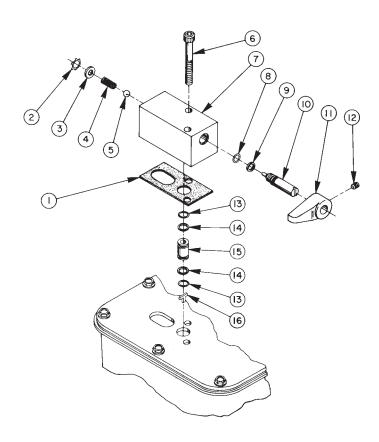


Item No.	Part No.	No. Req'd	Description	Item No.	Part No.	-	lo. eq'd	Description
1	9500	1	4-Way Valve Ass'y	7	*200395	1	Gas	sket
			(see Form No. 100623)	8	·*10442	1	Cop	per Washer (1/4 Bolt)
2	·*10268	2	O-ring (1/2 X 3/8 X 1/16)	9	·*209787	1	Rep	laceable Seat
	†17716	2	O-ring (1/2 X 3/8 X 1/16)	10	·*12223	1	Stee	el Ball (3/16 Dia.)
3	·*11863	2	Backup Washer (1/2 X 3/8 X 1/16)	11	209797	1	Holl	ow Lock Screw (7/16-20
4	209809	1	Coupling				U	NF-3A; Torque to 110/130 in. lbs.)
5	10030	2	Cap Screw (5/16-18 UNC X 3/4 Lg.; Torque to 220/240 in. lbs.)	12	*211797	1		npression Spring 32 O.D. X 5/8 Lg.)
6	52165	1	Adapter Block Manifold	13	·209795	1	Out	let Ball Stop

Part numbers marked with an asterisk (*) are contained in Repair Kit No. 300430. Part numbers marked with a dagger (†) are contained in EPR Seal Kit No. 300648. Part numbers marked with a bullet (•) are contained in Outlet Check Repair Kit No. 300606.

OPTIONAL VALVE ASSEMBLIES

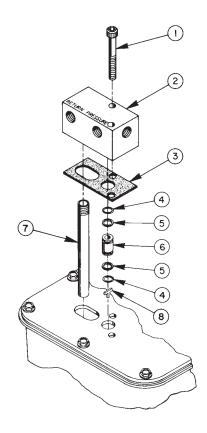
2 Position, 2-Way Manual Valve



Item No.	Part No.	No. Req'd	Description	Item No.	Part No.		o. q'd	Description
1	*304829	1	Gasket	10	304849	1	Rel	ease Valve Screw
2	*11088	1	Retaining Ring (9/16 Shaft)	11	213109	1	Rel	ease Valve Handle
3	11089	1	Washer (3/16 Bolt)	12	10556	1	Set	Screw (1/4-20 UNC X 1/4 Lg.;
4	*11024	1	Compression Spring				To	rque to 30/50 in. lbs.)
			(1/4 O.D. X 5/8 Lg.)	13	*10268	2	O-r	ing (1/2 x 3/8 X 1/16)
5	*10423	1	Steel Ball (9/32 Dia.)		†17716	2	O-r	ing (1/2 x 3/8 X 1/16)
6	209945	2	Cap Screw (5/16-18 UNC X 2-1/2 Lg.;	14	*11863	2	Bac	ckup Washer (1/2 X 3/8 X 1/16)
Ū		_	Torque to 220/240 in. lbs.)	15	202505	1	Cou	upling
7	52168	1	Valve Body	16	209795	1	Out	tlet Ball Stop (Part of the Basic
8	*10267	1	O-ring (7/16 X 5/16 X 1/16)				Pι	ımp Ass'y)
	†13472	1	O-ring (7/16 X 5/16 X 1/16)					
9	*15085		Backup Washer (7/16 X 5/16 X 3/64 Thk.)		52170	1		nplete Valve Ass'y (Consists of ms 1 thru 15)

Part numbers marked with an asterisk (*) are contained in Repair Kit No. 300430. Part numbers marked with a dagger (†) are contained in EPR Seal Kit No. 300648.

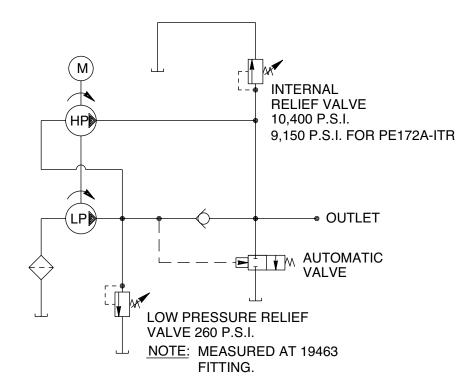
MANIFOLD ASSEMBLY



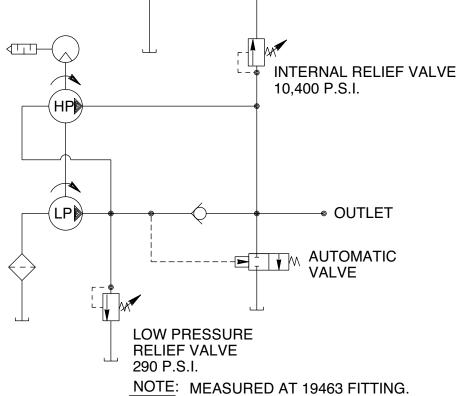
Item No.	Part No.	No. Req'd	Description	Item No.	Part No.	No Req	
1	209945	2	Cap Screw (5/16-18 UNC X 2-1/2 Lg.;				(1/2 X 3/8 X 1/16)
			Torque to 220/240 in. lbs.)	6	202505	1	Coupling
2	45554	1	Manifold	7	200609	1	Drain Line
3	*304829	1	Gasket	8	209795	1	Outlet Ball Stop (Part of the Basic
4	*10268	2	O-ring (1/2 X 3/8 X 1/16)	Ü		•	Pump Ass'y)
	†17716	2	O-ring (1/2 X 3/8 X 1/16)				. ,
5	*11863	2	Backup Washer				

Part numbers marked with as asterisk (*) are contained in Repair Kit No. 300430. Part numbers marked with a dagger (†) are contained in EPR Seal Kit No. 300648.

HYDRAULIC SCHEMATIC FOR ELECTRIC MOTOR PUMPS



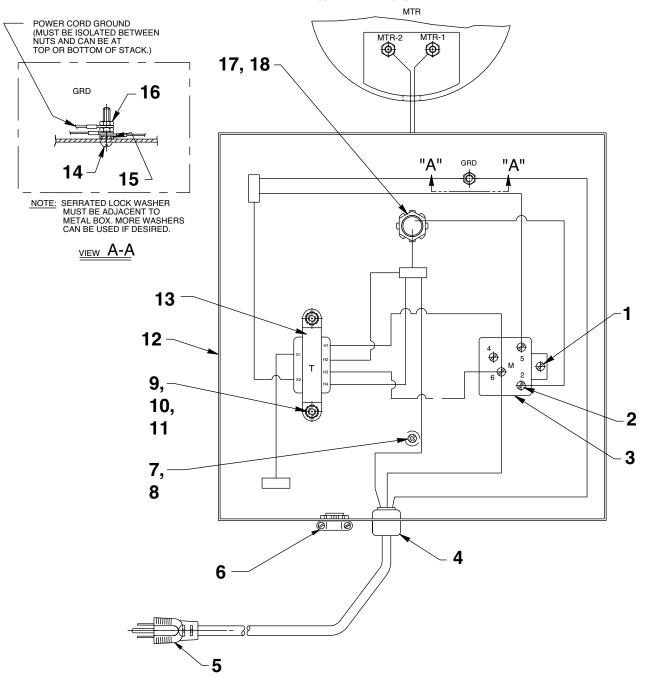
HYDRAULIC SCHEMATIC FOR AIR MOTOR PUMPS



NOTE. MEASURED AT 19463 FITTING.

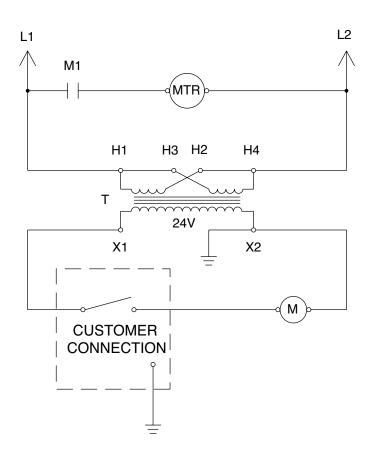
MOTOR CONTROL ASSEMBLY FOR PE172A-EZE

FOR PROPER MOTOR VOLTAGE CONNECTION AND ROTATION SEE CONNECTION INFORMATION SUPPLIED WITH MOTOR.



Item No.	Part No.	No. Req'd	Description	Item No.	Part No.	No. Req'd	Description
1	17370	1	Screw (6-20 X 1/4 Lg.)	10	10196	2	Nut (#8-32 UNC)
2	10975	4	Screw (8-32 UNC X 5/16 Lg.)	11	11388	2	Washer (#8 External Tooth)
3	14667	1	Starter Electrical Relay	12	42575WH2	1	Electrical Control Box
4	15993	2	Strain Relief Bushing	13	305665	1	Transformer
5	24733	1	Cord (8 ft.; For 115 V. pumps)	14	10167	1	Screw (#10-24 UNC X 3/4 Lg.)
	12293	7'	Electrical Cable (For 220 V. pumps)	15	11108	1	Washer (#10 External Tooth)
6	11203	1	Conduit Connector	16	10197	2	Nut (#10-24 UNC)
7	252253	1	Screw (8-32 x 3/8 Lg.)	17	11202	1	Nipple
8	12355	2	Washer (For #8 bolt)	18	11362	1	Conduit Locknut
9	10962	2	Screw (8-32 UNC X 1/2 Lg.)				

ELECTRICAL SCHEMATIC FOR PE172A-EZE



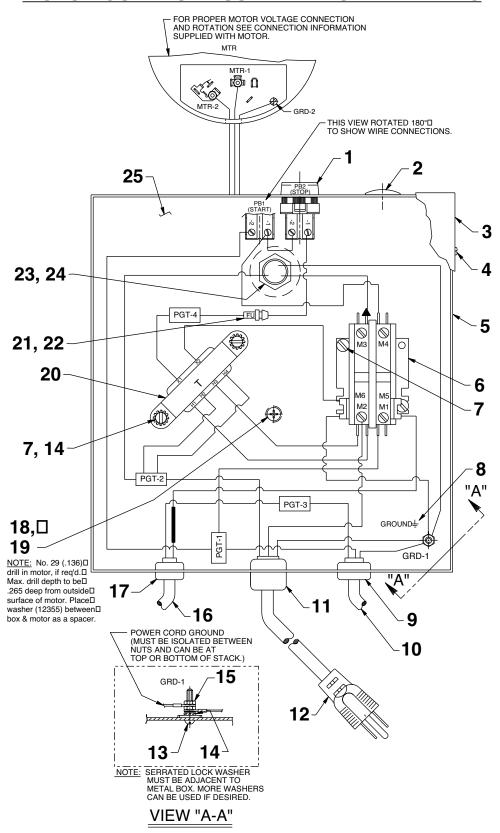


Note: Transformer connections are as shown for 115 v., 50/60 Hz.

> For 220 v., 50/60 Hz. units, transformer connections to be as follows:

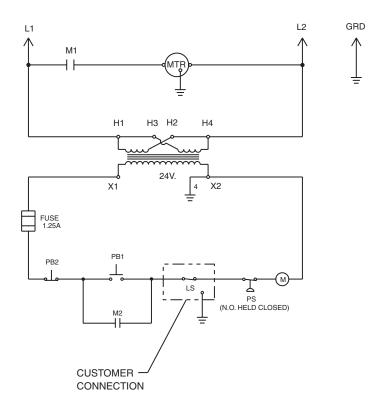
> > H1 to L1 H₂ to H₃ H4 to L2

MOTOR CONTROL ASSEMBLY FOR PE172-ABC

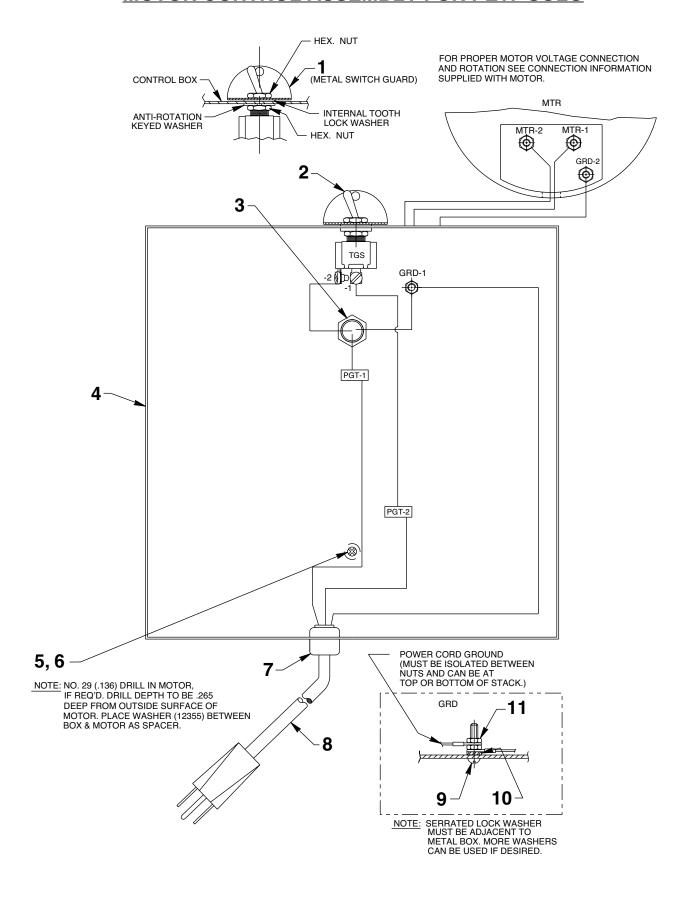


Item No.	Part No.	No. Req'd	Description	Item No.	Part No.	No. Req'd	Description
1	309019	1	Push Button Switch	14	11108	3	Ext. Tooth Washer (.40 x .20)
2	17782	1	Snap Plug	15	10197	2	Hex Nut (10-24)
3	43126WH2	1	Control Box Cover	16	52203	1	Pressure Switch
4	14812	4	Pan Hd. Screw (8-18 x 3/8)				(See Form No. 100589)
5	51218WH2	1	Electrical Control Box	17	215857	1	Strain Relief Bushing
6	420718-4	1	Contactor (2 pole)	18	13532	1	Pan Hd. Screw (8-32 x 1/2)
7	11539	4	Rnd. Hd. Screw (10-24 x 1/4)	19	206857	1	Special Washer (.53 x .21)
8	205189	1	Ground Decal	20	305665	1	Transformer
9	15993	1	Strain Relief Bushing	21	250442	1	Fuse (1.25 AMP 250 V.)
10	12908	3'	Cable (18/3 SJTO)	22	16887	1	Fuse Holder
11	210112	1	Strain Relief Bushing	23	11202	1	Nipple
12	307440	1	Cord (8' Lg.; 115 V. 12/3 SJTO)	24	212434	1	Plain Washer (1.76 x .95)
13	11856	1	Rnd. Hd. Screw (10-24 x 1)	25	250440	1	Warning Decal

ELECTRICAL SCHEMATIC FOR PE172-ABC

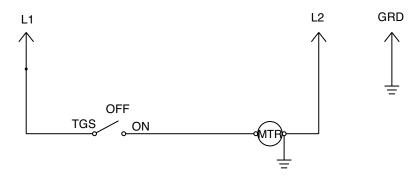


MOTOR CONTROL ASSEMBLY FOR PE17-SOLO

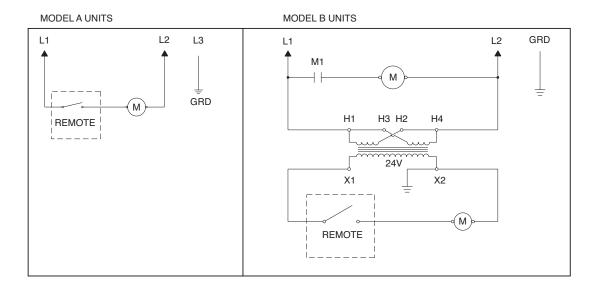


Item No.	Part No.	No. Req'd	Description	Item No.	Part No.	No. Req'd	Description
1	352061	1	Switch Guard	8	24733	1	Cord (8' Lg.; 115 V. 16/3 SJTO)
2	12301	1	Toggle Switch	9	10167	1	Rnd. Hd. Screw (10-24 x 3/4)
3	11202	1	Nipple	10	11108	1	Ext. Tooth Washer (.40 x .20)
4	42575WH2	1	Electrical Control Box	11	10197	2	Hex Nut (10-24)
5	252253	1	Pan Hd. Screw (8-32 x 3/8)				
6	12355	1	Plain Washer (.44 x .19)				
7	15993	1	Strain Relief Bushing				

ELECTRICAL SCHEMATIC FOR PE17-SOLO



ELECTRICAL SCHEMATIC FOR PUMPS WITH REMOTE CONTROLS



ELECTRICAL SCHEMATIC FOR PE172A-BOC

