



SPX Corporation 5885 11th Street Rockford, IL 61109-3699 USA Tech. Services: (800) 477-8326 Fax: (800) 765-8326 Order Entry: (800) 541-1418 Fax: (800) 288-7031

Internet Address: http://www.powerteam.com

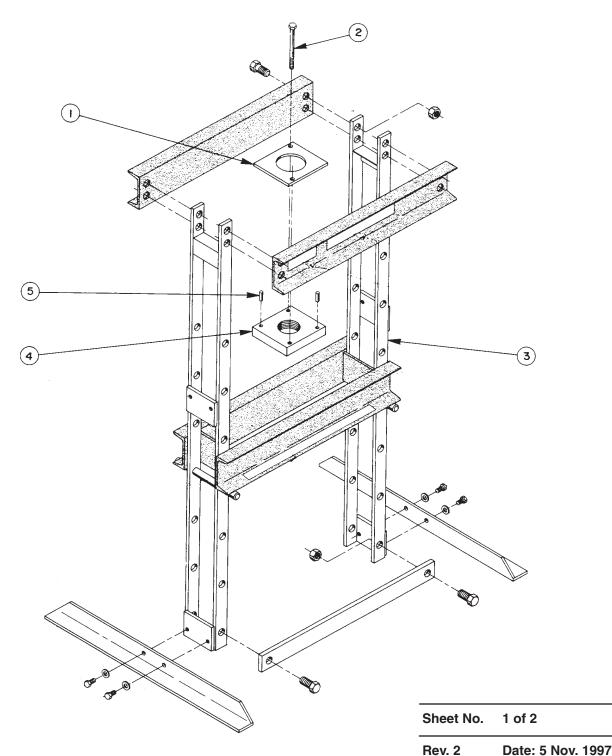
Parts List for:

SPE1010 (Model B) SPE1010-220 (Model A) SPE1010D (Model B) SPE1010D-220 (Model A) SPH1010 (Model A)

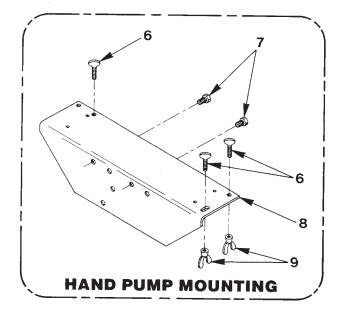
SHOP PRESS

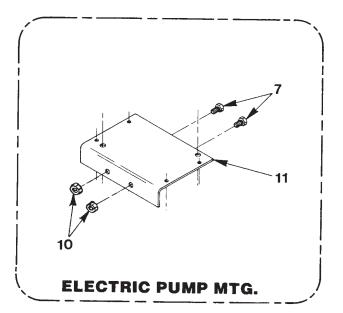
Max. Capacity: 10 Tons (9.07 t)





Item No.	n Part No.	No. Req'd	Description	Item No.	Part No.	No. Req'd	Description
1	44363	1	Plate	10	10204	2	Hex Nut (For SPE1010 &
2	11265	2	Hex Hd. Cap Screw				SPE1010-220)
3	SPF10	1	Press Frame Assembly (See Form No. 100784)	11	421125	1	Electric Pump Mounting Bracket (For SPE1010-220 & SPE1010D-220)
4	44362	1	Ram Mounting Plate (For SPE1010, SPE1010-220, & SPH1	010)	PARTS	INCLU	DED BUT NOT SHOWN
	44365	1	Ram Mounting Plate (For SPE1010D & SPE1010D-220)	,	9798	2	Hose Half Coupler (For SPE1010D-220)
5	10496	2	Roll Pin		RD1010	1	Double-acting Cylinder (For
6	12680	3	Thumb Screw (For SPH1010 & SPE1010-220)		44135	1	SPE1010D & SPE1010D-220; See Form No. 100306) Single-acting Cylinder (For
7	12471	2	Hex Hd. Cap Screw (3/8-16 UNC x 5/8 Lg.)		44133	ı	SPE1010, SPE1010-220, & SPH1010)
8	42733WH2	1	Hand Pump Mtg. Bracket (For SPH1010)	То	10469	1	Straight Fitting (used on single- acting cylinder end of hose)
9	12029	3	Wing Nut (For SPH1010 & SPE1010-220)	Drawing	10469	2	Straight Fitting (used on double- acting cylinder end of hose)





Refer to any operating instructions included with this product for detailed information about operation, testing, disassembly, reassembly, and preventive maintenance.

Items found in this parts list have been carefully tested and selected. **Therefore: Use only genuine Power Team replacement parts!**

Additional questions can be directed to our Technical Services Department.

Note: Shaded areas reflect last revision(s) made to this form.

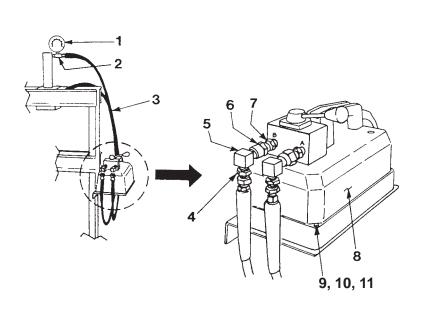
Parts List Form No. 101614

HYDRAULIC PUMP HOOK-UP

NOTE: Seal all hydraulic connections with a high grade hydraulic thread sealant.

PE10 ELECTRIC PUMP

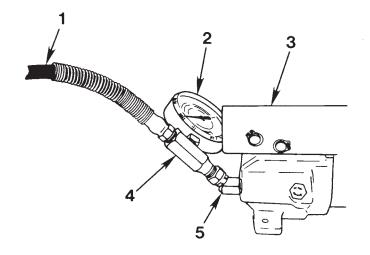
(used on SPE1010 & SPE1010D)



Item	Part	No.	
No.	No.	Req'd	Description
1	9055	1	Gauge
2	9670	1	Tee
3	350157	2	Hydraulic Hose
4	10469	2	Straight Fitting
5	9681	2	Street Elbow
6	9680	3	Straight Fitting
7	9682	2	Straight Fitting
8	PE102	1	Electric Pump
			(For SPE1010;
			See Form No. 101324)
	PE104	1	Electric Pump
			(For SPE1010D;
			See Form No. 101324)
9	251786	2	Machine Screw (Replace
			two of the four mtg. screws provided with PE10 pump)
10	207405	2	Locknut
11	11089	2	Washer

P55 HAND PUMP

(used on SPH1010)



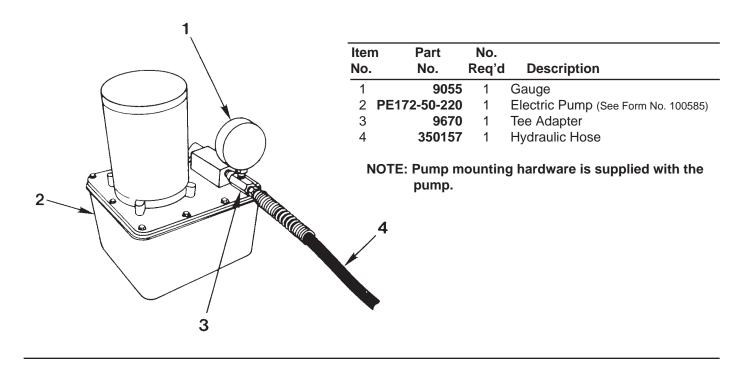
Item No.	Part No.	No. Req'd	Description
1	350157	1	Hydraulic Hose
2	9055	1	Gauge
3	P55	1	Hand Pump (See Form No.100617)
4	9670	1	Tee Adapter
5	10648	1	45° Fitting

Note: Shaded areas reflect last revision(s) made to this form.

Sheet No.	2 of 2	
Rev. 2	Date: 5 Nov. 1997	

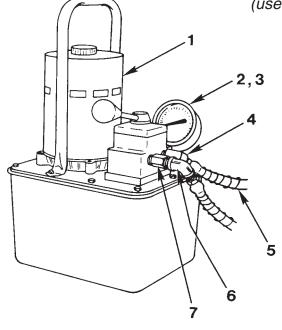
PE172 ELECTRIC PUMP

(used on SPE1010-220)



PE174 ELECTRIC PUMP

(used on SPE1010D-220)



Iten	n Part	No.	
No.	No.	Req'd	Description
1	PE174-50-220	1	Electric Pump (See Form No. 100585)
2	9055	1	Gauge
3	10645	1	45° Fitting
4	10474	1	90° Fitting
5	350157	2	Hydraulic Hose
6	10647	1	90° Fitting
7	9683	1	Straight Fitting

NOTE: Pump mounting hardware is supplied with the pump.