

SPX Corporation 5885 11th Street Rockford, IL 61109-3699 USA

Tech. Services: (800) 477-8326 Fax: (800) 765-8326 Order Entry: (800) 541-1418 Fax: (800) 288-7031

Parts List for:

66516 **PA50 Series**

Internet Address: http://www.powerteam.com

MODEL G AIR HYDRAULIC PUMP

This section is for these following models:

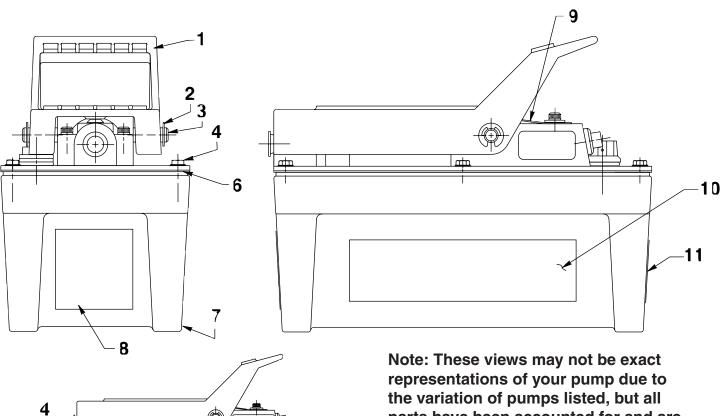
PA50 PA₅0E PA₅₀-CM **PA50M** PA50-2E PA50N **PA50-2N PA50V**

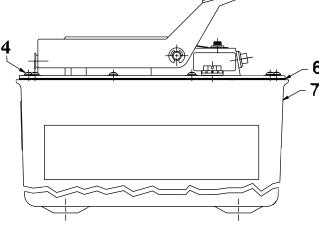
PA50-2V 70-130 (PA50M-DE-STA-CO)

66516

- More models are listed in Parts List 101954 and 101955.







parts have been accounted for and are in this parts list.

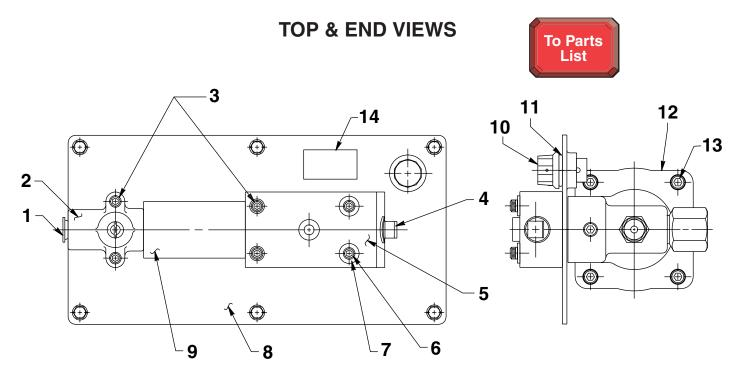
Sheet No.	1 of 5
Rev. 10	Date: 2 April 2001

Item	n Part	No.	
No.	No.	Req'd	Description
1	41322	1	Foot Pedal
	47696BK2	1	Hand Pedal (For 66516)
2	*11032	2	Retaining Ring (.30 X .35)
3	28386	1	Pin (For foot pedeal versions)
	215709	1	Pin (For 66516)
4	211060	6	Screw (9-15 X 1"; Torque to 25/35 in. lbs.; For plastic reservoir)
	215952	6	Screw (10-24 X 5/8; For metal reservoir)
	252952	12	Screw (1/4-20 x 3/4; For 66516)
6	*33853	1	Reservoir Gasket (For all except PA50-2E, PA50-2V & PA50-2N)
	*47409	1	Reservoir Gasket (For PA50-2E, PA50-2V & PA50-2N)
	46271	1	Reservoir Gasket (For 66516)
7	61243	1	Reservoir (Plastic)
	41300WH2	1	Reservoir (Metal)
	64153BK2	1	Reservoir (For 66516)
8	305494	1	Instruction Decal (Oil Lub.; For PA50-2E, PA50-2N, PA50-2V & 66516)
9	302466	1	Spring Clip (For all except 66516)
10	305496CE	1	Trade Name Decal (For PA50, PA50-CM, PA50M & 70-130 [PA50M-DE-STA-CO])
11	251762	1	Warning Decal (For PA50, PA50E, PA50M, PA50N, PA50V & 66516)
	251762-CE	1	Warning Decal (For 70-130 [PA50M-DE-STA-CO])

Part numbers marked with an asterisk (*) are contained in a repair kit see sheet 5 of 5 for individual repair kit information.



Parts List Form No. 101887



Note: These views may not be exact representations of your pump due to the variation of pumps listed, but all parts have been accounted for and are in this parts list.

Refer to any operating instructions included with this product for detailed information about operation, testing, disassembly, reassembly, and preventive maintenance.

Items found in this parts list have been carefully tested and selected. **Therefore: Use only genuine Power Team replacement parts!**

Additional questions can be directed to our Technical Services Department.

Sheet No. 2 of 5

Rev. 10 Date: 2 April 2001

Item	Part	No.	
No.	No.	Req'd	Description
1	14794	1	Plastic Cap
2	37199	1	Air Intake Valve Body
3	11151	4	Cap Screw (10-24 X 1-1/4"; Torque to 50/60 in. lbs.)
4	11127	1	Pressure Plug (3/8 NPTF)
5	58563	1	Release Valve Body
6	11435	2	Soc. Hd. Cap Screw (10-24 X 1-3/4"; Torque to 50/60 in. lbs.)
7	11089	2	Washer (#10 bolt)
8	420965BK2	1	Cover Plate (For all except PA50-2E, PA50-2, PA50-2V & 66516)
	58706BK2	1	Cover Plate (For PA50-2E, PA50-2N & PA50-2V)
	58688BK2	1	Cover Plate (For 66516)
9	*29992	1	Foam Tube
10	251689	1	Breather/Filler Cap
11	*10273	1	O-ring (.81 X .62; For all except PA50-2E, PA50-2V, PA50E & PA50V)
	18999	1	O-ring (.81 X .62; Viton; For PA50-2V & PA50V)
	250157	1	O-ring (.81 X .62; EPR; For PA50-2E & PA50E)
12	64767	1	Pump Body
13	17428	4	Soc. Hd. Cap Screw (1/4-20 X 3-1/2"; Torque to 85/95 in. lbs. oiled. Note: Cross torque in increments of 30 in. lbs.)
14	205724	1	Attention Decal (For PA50-2V & PA50V)
	250328	1	Attention Decal (For PA50-2E & PA50E)

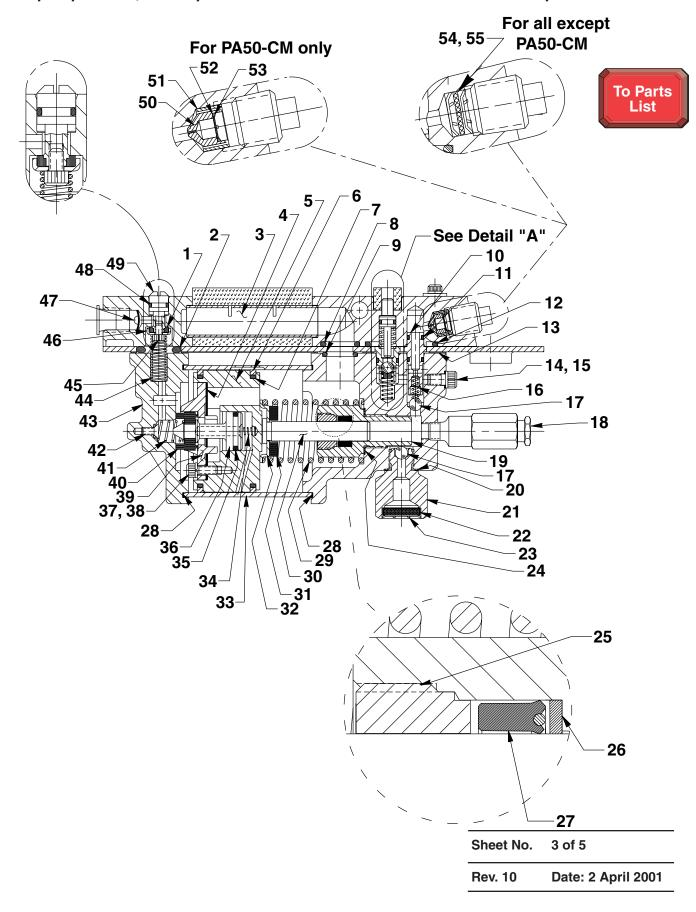


Part numbers marked with an asterisk (*) are contained in a repair kit see sheet 5 of 5 for individual repair kit information.

Parts List Form No. 101887

BASIC PUMP ASSEMBLY

Note: These views may not be exact representations of your pump due to the variation of pumps listed, but all parts have been accounted for and are in this parts list.



2 *251717 1 O-ring (1.0 X .62; For all except	Valve (When ordering a accement relief valve refer to aped number on the outside of the valve. See note below. Apply e 592 [Power Team #905516] or w. & torque to 150/170 in. lbs.)
2 *251717 1 O-ring (1.0 X .62; For all except	icement relief valve refer to sped number on the outside of the valve. See note below. Apply e 592 [Power Team #905516] or v. & torque to 150/170 in. lbs.)
251718 1 O-ring (1.0 X .62; For PA50-2V & relief PA50V) 251719 1 O-ring (1.0 X .62; For PA50-2E & equiver PA50E) 3 28387 1 Muffler 4 *28239 1 Gasket 5 52390 1 Piston Body 6 *14265 2 Piston Ring (2.77 X 2.54) 7 *251835 2 O-ring (2-1/2" X 2-5/16" X 3/32 Nitrile; For all except PA50-2E, PA50-2V, PA50E & PA50V) 251866 2 O-ring (2.31 X 2.12; For PA50-2E & PA50CE) 8 *10276 1 O-ring (1.0 X .75; For all except PA50V) 25 *351662 1 Retain	e 592 [Power Team #905516] or w. & torque to 150/170 in. lbs.) Cylinder (Torque to
PA50V) 251719 1 O-ring (1.0 X .62; For PA50-2E & equiver PA50E) 3 28387 1 Muffler 4 *28239 1 Gasket 5 52390 1 Piston Body 6 *14265 2 Piston Ring (2.77 X 2.54) 7 *251835 2 O-ring (2-1/2" X 2-5/16" X 3/32 Nitrile; For all except PA50-2E, PA50-2V, PA50E & PA50V) 251865 2 O-ring (2.31 X 2.12; For PA50-2V & gal. r PA50V) 251866 2 O-ring (2.31 X 2.12; For PA50-2E & For all except PA50E) 8 *10276 1 O-ring (1.0 X .75; For all except PA50-2E, PA50-2V, PA50E & PA50V) 25 *351662 1 Retain	e 592 [Power Team #905516] or v. & torque to 150/170 in. lbs.) n Cylinder (Torque to
251719 1 O-ring (1.0 X .62; For PA50-2E & equivors PA50E) 19 421642 1 Piston 3 28387 1 Muffler 90/10 90/10 4 *28239 1 Gasket 20 *10261 1 Coppe 5 52390 1 Piston Body 21 48010 1 Filter / Entropy 6 *14265 2 Piston Ring (2.77 X 2.54) 1 Entropy 6 *251835 2 O-ring (2-1/2" X 2-5/16" X 3/32 Nitrile; PA50-2E, PA50-2V, PA50E & PA50V) 22 214578 1 Filter (251865 2 O-ring (2.31 X 2.12; For PA50-2V & gal. r PA50V) 23 214586 1 Retain 251866 2 O-ring (2.31 X 2.12; For PA50-2E & For all PA50-2E, PA50-2V, PA50E) 1 O-ring (1.0 X .75; For all except 24 *10263 1 Coppe PA50-2E, PA50-2V, PA50-2V, PA50-2V, PA50-2E, PA50-2V, PA50-2E, PA50-2V, PA50-2E, PA50-2V, PA50E & PA50V) 25 *351662 1 Retain 30 PA50-2E, PA50-2V, PA50-2E, PA50-2V, PA50E & PA50V) 25 *351662 1 Retain 30 PA50-2E, PA50-2V, PA50E & PA50V) 25 *351662 1 Retain 30 PA50-2E, PA50-2V, PA50E & PA50V) 25 *351662 1 Retain 30 PA50-2E, PA50-2V, PA50E & PA50V) 25 *351662 1 Retain 30 PA50-2E, PA50-2V, PA50E & PA50V) 25 *351662 1 Retain 30 PA50-2E, PA50-2V, PA50E & PA50V) 25 *351662 1 Retain 30 PA50-2E, PA50-2V, PA50E & PA50V) 25 *351662 1 Retain 30 PA50-2E, PA50-2V, PA50E & PA50V) 25 *351662 1 Retain 30 PA50-2E, PA50-2V, PA50E & PA50V) 25 *351662 1 Retain 30 PA50-2E, PA50-2V, PA50E & PA50V) 25 *351662 1 PA50E & PA50E	v. & torque to 150/170 in. lbs.) Cylinder (Torque to
PA50E) 19 421642 1 Piston 3 28387 1 Muffler 4 *28239 1 Gasket 5 52390 1 Piston Body 6 *14265 2 Piston Ring (2.77 X 2.54) 7 *251835 2 O-ring (2-1/2" X 2-5/16" X 3/32 Nitrile; For all except PA50-2E, PA50-2V, PA50E & PA50V) 251865 2 O-ring (2.31 X 2.12; For PA50-2V & gal. r PA50V) 251866 2 O-ring (2.31 X 2.12; For PA50-2E & For all except PA50E) 8 *10276 1 O-ring (1.0 X .75; For all except PA50-2E, PA50-2V, PA50E & PA50V) 25 *351662 1 Retain	Cylinder (Torque to
3	
4 *28239 1 Gasket 20 *10261 1 Copped 5 52390 1 Piston Body 21 48010 1 Filter A 6 *14265 2 Piston Ring (2.77 X 2.54) 2 1 <	O # 11:11 \
5 52390 1 Piston Body 21 48010 1 Filter A 6 *14265 2 Piston Ring (2.77 X 2.54) 1 Ibs. of State A 7 *251835 2 O-ring (2-1/2" X 2-5/16" X 3/32 Nitrile; PA502 PA502 For all except PA50-2E, PA50-2V, PA50E & PA50-2V & PA50E & PA50V) 22 214578 1 Filter A 251865 2 O-ring (2.31 X 2.12; For PA50-2V & PA50-2V & PA50-2V & PA50-2E & PA50-2E 23 214586 1 Retain Retain Retain Retain Retain Retain PA50-2E, PA50-2V, PA50E & PA50-V) 24 *10263 1 Coppet Retain Ret	00 ft. lbs. oiled.) er Washer (.75 X .60)
6 *14265 2 Piston Ring (2.77 X 2.54) lbs. c 7 *251835 2 O-ring (2-1/2" X 2-5/16" X 3/32 Nitrile; For all except PA50-2E, PA50-2V, PA50E & PA50V) 22 214578 1 Filter (251865 2 O-ring (2.31 X 2.12; For PA50-2V & gal. r PA50V) 23 214586 1 Retain 251866 2 O-ring (2.31 X 2.12; For PA50-2E & For all except PA50E) 8 *10276 1 O-ring (1.0 X .75; For all except 24 *10263 1 Copped PA50-2E, PA50-2V, PA50E & PA50V) 25 *351662 1 Retain	Adapter (Torque to 40/50 ft.
7 *251835 2 O-ring (2-1/2" X 2-5/16" X 3/32 Nitrile; For all except PA50-2E, PA50-2V, PA50E & PA50V) 22 214578 1 Filter (251865 2 O-ring (2.31 X 2.12; For PA50-2V & gal. r PA50V) 23 214586 1 Retain 251866 2 O-ring (2.31 X 2.12; For PA50-2E & For all except PA50E) 8 *10276 1 O-ring (1.0 X .75; For all except PA50-2E, PA50-2V, PA50E & PA50V) 25 *351662 1 Retain	piled.; For all except PA50-2E,
For all except PA50-2E, PA50-2V, PA50E & PA50V) 251865 2 O-ring (2.31 X 2.12; For PA50-2V & gal. r PA50V) 251866 2 O-ring (2.31 X 2.12; For PA50-2E & For a PA50E) 8 *10276 1 O-ring (1.0 X .75; For all except PA50-2E, PA50-2V, PA50E & PA50V) PA50-2E, PA50-2V, PA50E & PA50V) 22 214578 23 214586 1 Retain Pason reser 24 *10263 1 Copperation of the pason reser PA50-2E, PA50-2V, PA50E & PA50V) 25 *351662 1 Retain	0-2N & PA50-2V; See back sheet
PA50E & PA50V) 22 214578 1 Filter (251865 2 O-ring (2.31 X 2.12; For PA50-2V & gal. r PA50V) 23 214586 1 Retain 251866 2 O-ring (2.31 X 2.12; For PA50-2E & For a PA50E) reser * 10276 1 O-ring (1.0 X .75; For all except	5 with 2 gal. reservoirs.)
PA50V) 23 214586 1 Retain 251866 2 O-ring (2.31 X 2.12; For PA50-2E & For a PA50E)	(For all reservoir sizes except 2
251866 2 O-ring (2.31 X 2.12; For PA50-2E & For a reser PA50E)	reservoirs built after June 1, 1998)
PA50E) reser 8 *10276 1 O-ring (1.0 X .75; For all except 24 *10263 1 Coppe PA50-2E, PA50-2V, PA50E & PA50V) 25 *351662 1 Retain	ning Ring (Internal; .63 X .015;
8 *10276 1 O-ring (1.0 X .75; For all except 24 *10263 1 Coppe PA50-2E, PA50-2V, PA50E & PA50V) 25 *351662 1 Retain	all reservoir sizes except 2 gal.
PA50-2E, PA50-2V, PA50E & PA50V) 25 * 351662 1 Retain	rvoirs built after June 1, 1998)
	er Washer (1.0 X .77)
	ner (See "INSTRUCTIONS FOR
	AINER REPLACEMENT" on et 5 of 5.)
	ip Washer
PA50E) 27 *253095 1 U-cup	
	ıp Washer (2.94 X 2.75)
	ression Spring
	5 O.D. X 4.4)
	า (7/16")
250194 1 O-ring (.75 X .56; For PA50-2E & 31 202613 1 Bump	
	g Guide
	/linder (Note: Locate groove on
	r half (top) of pump with
44400 0 0 1	fered tube end towards rear
5 \	as shown.) pression Spring
,	O.D. X 1.70)
O ((.90 X .70; For all except
· · · · · · · · · · · · · · · · · · ·)-2E, PA50-2V, PA50E & PA50V)
PA50-2E, PA50-2V, PA50E & PA50V) 250192 1 O-ring	
	X .70; For PA50V & PA50-2V)
_ & PA50-2V) 250193 1 O-ring	3
	X .70; For PA50E & PA50-2E)
	ust Valve Stem
	vasher (.33 X .20)
	/ (10-24 X 1/2; Torque to 50/55
15 10002 1 Screw (1/4-20 X 3/8; in. lb. Torque to 90/110 in. lbs.) 39 33822 1 Piston	s.) n End Plate
,	n Poppet
	ression Spring
17 * 10423 2 Steel Ball (9/32 Dia.) (.49 0	

Part numbers marked with an asterisk (*) are contained in a repair kit see sheet 5 of 5 for individual repair kit information.

NOTE:

Standard relief valves are set at 10,100/10,700 PSI.

Relief valves pre-set at special settings are available.

Refer to your pump model number or contact Power Team Technical Services.

Note: Shaded areas reflect last revision(s) made to this form.

-Continued-





Parts List Form No. 101887

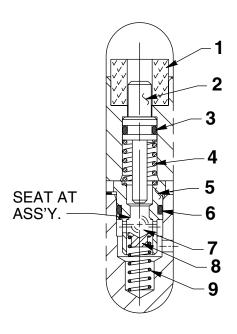
Item	Part	No.	
No.	No.	Req'd	Description
42	*205674	1	Screw (8-32 UNC X 3/8;
			Torque to 12/18 in. lbs.)
43	51480	1	Rear Head
44	12691	1	Compression Spring
			(.36 O.D. X 1.5)
45	13936	1	Screw (8-32 X 1/4)
46	28198	1	Seal Guide
47	*216296	1	Filter Disc (Not part of 66516)
48	*10267	1	O-ring (.43 X .31; For all except PA50-
			2E, PA50-2V, PA50V & PA50E)
	18974	1	O-ring (.43 X .31; For PA50V
			& PA50-2V)
	13472	1	O-ring (.43 X .31; For PA50E
			& PA6-50E)
49	33841	1	Actuator Button
50	215868	1	Poppet (For PA50-CM)
51	214583	1	Retaining Sleeve (For PA50-CM)

Item No.	Part No.	No. Req'd	Description
52	214596	1	Filter Disc (For PA50-CM)
53	12201	1	Internal Retaining Ring (.18 X .010; For PA50-CM)
54	*11088	2	Internal Retaining Ring (.31 X .010; For all except PA50-CM)
55	*250638	1	Oil Filter Disc For all except PA50-CM)

Part numbers marked with an asterisk (*) are contained in a repair kit see sheet 5 of 5 for individual repair kit information.



Detail "A-1"



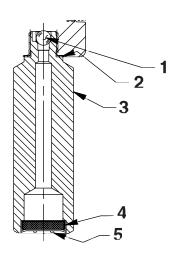
Item No.	Part No.	No. Reg'd	Description
110.	INO.	neq u	Description
1	*206504	1	Foam Tube
2	29365	1	Release Valve Button
3	*10266	1	O-ring (.37 X .25; For all except PA50-2E, PA50-2V, PA50E & PA50V)
	11438	1	O-ring (.37 X .25; For PA50-2V & PA50V)
	17715	1	O-ring (.37 X .25; PA50-2E & PA50E)
4	*13944	1	Compression Spring (.36 O.D. X .50)
5	34377	1	Poppet Retainer
6	* 15279 1		O-ring (.50 X .37; For all except PA50-2E, PA50-2V, PA50E & PA50V)
	19775	1	O-ring (.50 X .37; For PA50-2V & PA50V)
	17716	1	O-ring (.50 X .37; For PA50-2E & PA50E)
7	*10375	1	Ball (1/4")
8	25685	1	Ball Retainer
9	*14624	1	Spring (.25 O.D. X .75)

Part numbers marked with an asterisk (*) are contained in a repair kit see sheet 5 of 5 for individual repair kit information.

Sheet No.	4 of 5
Rev. 10	Date: 2 April 2001

FILTER ADAPTER ASSEMBLY BEFORE 6/1/98

For 2 Gallon Reservoirs Only

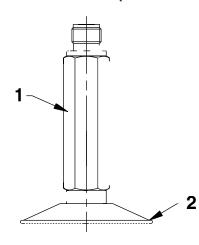


Item No.	Part No.	No. Req'd	Description
1	*10423	1	Ball (9/32 Dia.)
2	*10261	1	Special Washer (3/4 x 19/32 x 1/32)
3	48008	1	Filter Adapter (Torque to 40/50 ft. lbs., oiled; For PA50-2E, PA50-2N & PA50-2V)
4	214578	1	Filter
5	214586	1	Retaining Ring (.63 x .015)

Part numbers marked with an asterisk (*) are contained in a Repair Kit see sheet 5 of 5 for individual repair kit information.

FILTER ADAPTER ASSEMBLY AFTER 6/1/98

For 2 Gallon Reservoirs Only (Reference Part Number 48008)



Item	Part	No.	Description
No.	No.	Req'd	
1	422017		Filter Adapter
2	29682		Filter

REPAIR KITS

No. 300957

PA50 PA50M 70-130 (PA50M-DE-STA-CO) PA50N 66516 No. 300961 PA50-2N

No. 300958 PA50-CM